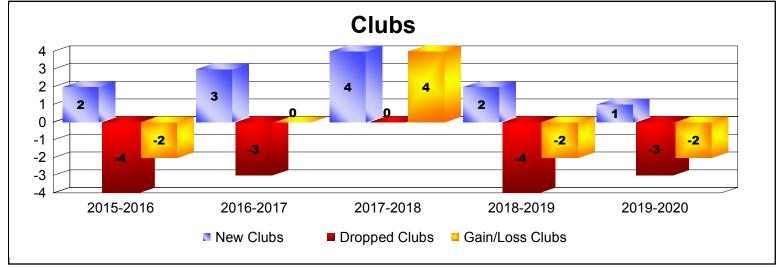
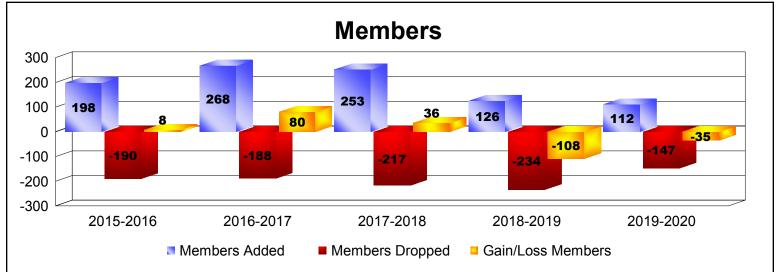
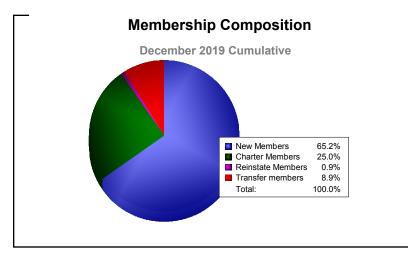
District B 6

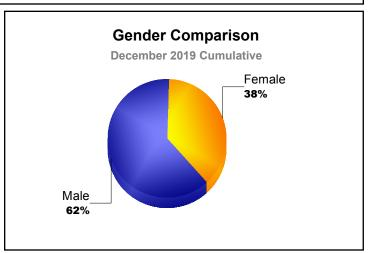
As of December 2019 Cumulative

Year	New Clubs	Dropped Clubs	Gain/ Loss Clubs	New Members	Charter Members	Reinstate Members	Transfer Members	Total Member Added	Total Members Dropped	Gain/ Loss Members
2015-2016	2	-4	-2	133	46	13	6	198	-190	8
2016-2017	3	-3	0	165	76	26	1	268	-188	80
2017-2018	4	0	4	150	87	8	8	253	-217	36
2018-2019	2	-4	-2	71	43	9	3	126	-234	-108
2019-2020	1	-3	-2	73	28	1	10	112	-147	-35
Average	2	-3	0	118	56	11	6	191	-195	-4









MBR0065 Page 1 of 1 1/6/2020 4:32:00AM